

## T-1 3/4 (5mm) BI-COLOR RIGHT ANGLE LED **INDICATOR**

Part Number: WP150A9VS/EGW

High Efficiency Red

Green

### **Features**

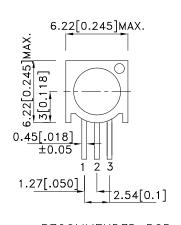
- PRE-TRIMMED LEADS FOR PC BOARD MOUNTING.
- I.C. COMPATIBLE.
- WIDE VIEWING ANGLE.
- HIGH RELIABILITY LIFE MEASURED IN YEARS.
- UL RATING: 94V-0.
- HOUSING MATERIAL: TYPE 66 NYLON.
- RoHS COMPLIANT.

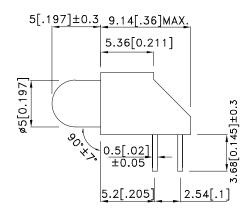
### Description

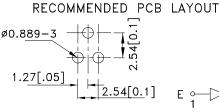
The High Efficiency Red source color devices are made with Gallium Arsenide Phosphide on Gallium Phosphide Orange Light Emitting Diode.

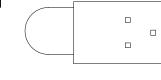
The Green source color devices are made with Gallium Phosphide Green Light Emitting Diode.

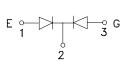
# **Package Dimensions**











- 1 ANODE RED
- 2 COMMON CATHODE
- 3 ANODE GREEN

- 1. All dimensions are in millimeters (inches).
- 2. Tolerance is  $\pm 0.25(0.01")$  unless otherwise noted.
- 3. Lead spacing is measured where the leads emerge from the package.4. Specifications are subject to change without notice.





PAGE: 1 OF 5 SPEC NO: DSAF2065 **REV NO: V.3** DATE: MAY/21/2007 APPROVED: WYNEC CHECKED: Allen Liu DRAWN: Y.L.LI ERP: 1102006958

## **Selection Guide**

Part No.	Dice	Lens Type	lv (mcd) [2] @ 20mA		Viewing Angle [1]
		,,	Min.	Тур.	201/2
WP150A9VS/EGW	High Efficiency Red (GaAsP/GaP)	WHITE DIFFUSED	18	50	30°
	Green (GaP)	WHITE DIFFOSED	10	45	

- 1. 01/2 is the angle from optical centerline where the luminous intensity is 1/2 the optical centerline value. 2. Luminous intensity/ luminous Flux: +/-15%.

# Electrical / Optical Characteristics at TA=25°C

Symbol	Parameter	Device	Тур.	Max.	Units	Test Conditions
λpeak	Peak Wavelength	High Efficiency Red Green	627 565		nm	I==20mA
λD [1]	Dominant Wavelength	High Efficiency Red Green	625 568		nm	I==20mA
Δλ1/2	Spectral Line Half-width	High Efficiency Red Green	45 30		nm	I==20mA
С	Capacitance	High Efficiency Red Green	15 15		pF	VF=0V;f=1MHz
VF [2]	Forward Voltage	High Efficiency Red Green	2 2.2	2.5 2.5	V	I==20mA
lR	Reverse Current	High Efficiency Red Green		10 10	uA	V <sub>R</sub> = 5V

### Notes:

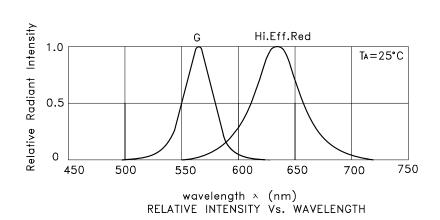
- 1.Wavelength: +/-1nm.
- 2. Forward Voltage: +/-0.1V.

# Absolute Maximum Ratings at TA=25°C

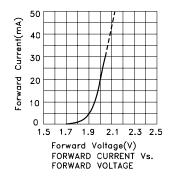
Parameter	High Efficiency Red	Green	Units		
Power dissipation	75	62.5	mW		
DC Forward Current	30	25	mA		
Peak Forward Current [1]	160	140	mA		
Reverse Voltage	,	V			
Operating / Storage Temperature	-40°C To +85°C				
Lead Solder Temperature [2]	260°C For 3 Seconds				
Lead Solder Temperature [3]	260°C For 5 Seconds				

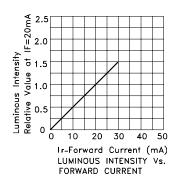
- 1. 1/10 Duty Cycle, 0.1ms Pulse Width.
- 2. 2mm below package base.
   3. 5mm below package base.

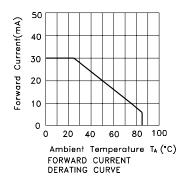
SPEC NO: DSAF2065 **REV NO: V.3** DATE: MAY/21/2007 PAGE: 2 OF 5 APPROVED: WYNEC **CHECKED: Allen Liu** DRAWN: Y.L.LI ERP: 1102006958

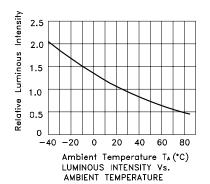


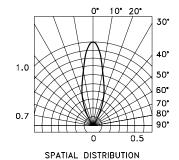
# WP150A9VS/EGW High Efficiency Red







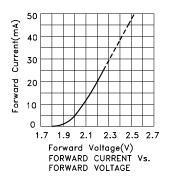


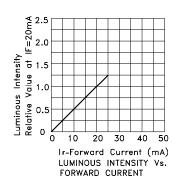


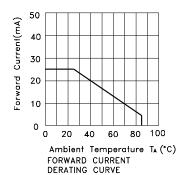
 SPEC NO: DSAF2065
 REV NO: V.3
 DATE: MAY/21/2007
 PAGE: 3 OF 5

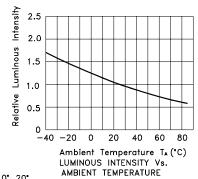
 APPROVED: WYNEC
 CHECKED: Allen Liu
 DRAWN: Y.L.LI
 ERP: 1102006958

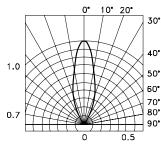
## Green







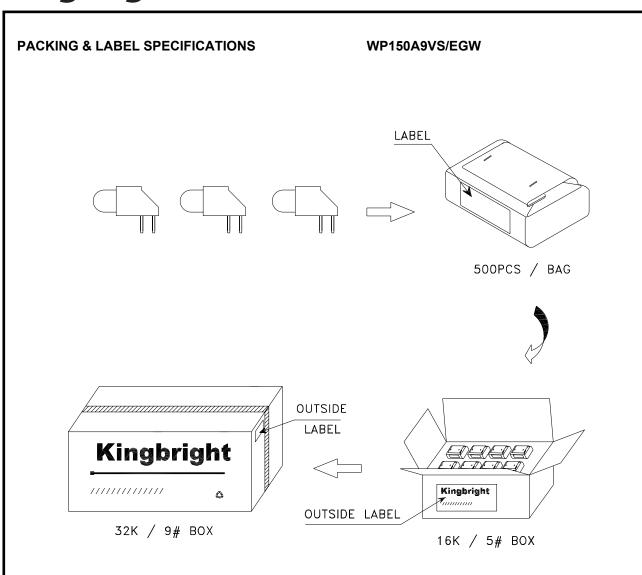


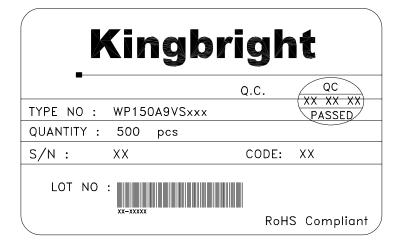


SPATIAL DISTRIBUTION

 SPEC NO: DSAF2065
 REV NO: V.3
 DATE: MAY/21/2007
 PAGE: 4 OF 5

 APPROVED: WYNEC
 CHECKED: Allen Liu
 DRAWN: Y.L.LI
 ERP: 1102006958





SPEC NO: DSAF2065 APPROVED: WYNEC REV NO: V.3 CHECKED: Allen Liu DATE: MAY/21/2007 DRAWN: Y.L.LI PAGE: 5 OF 5 ERP: 1102006958